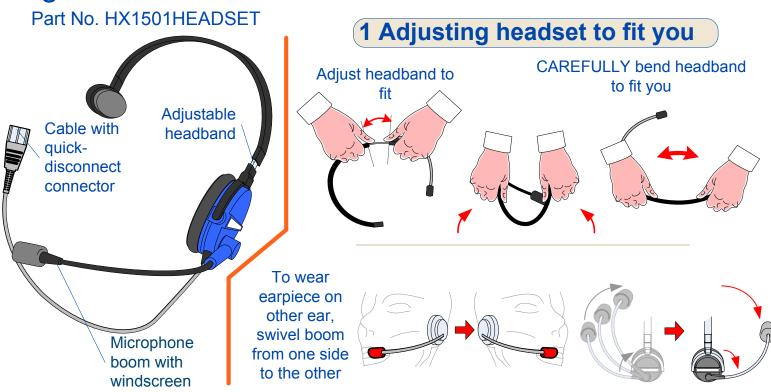
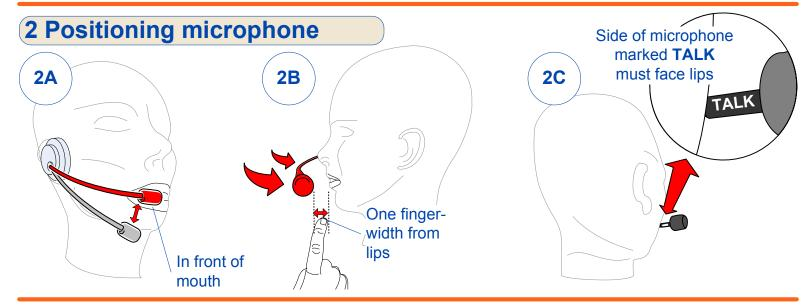
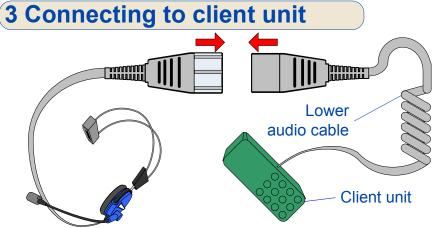
# Using the LXE Single-Band Headset









## Copyright © 2010 LXE, Inc. All Rights Reserved. LXE is a registered trademark of LXE, Inc.

### 4 Replacing earpiece pads



### 5 Wearing audio cable

OR

### UNDER CLOTHING (recommended)

Leave loop so head can turn

Clip to clothing

Wear cable inside clothing

#### **OVER CLOTHING**

(with cable in back)

Leave loop so head can turn

Clip headset cable to clothing

Clip lower audio cable to clothing

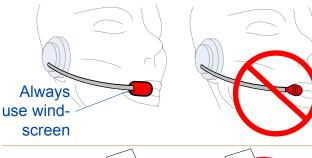
Wear cable across back

### Do not wear cable in front of body



Attach cables securely to clothing so they let you work without restriction and cannot get tangled in something.

#### **6 Caring for the headset**



Carry headset by headband, not boom





microphone too much

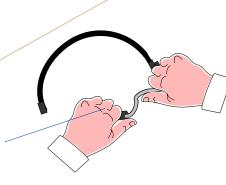
Do not twist

If the microphone stops working, it might be too wet. Try removing the windscreen, shaking

moisture out of the microphone, and replacing the

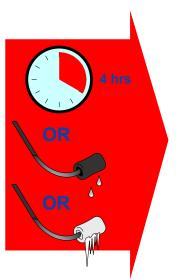
Do not bend boom too much

windscreen with a dry one



#### 7 In harsh environments

Every four hours, or when windscreen gets moist or frozen, replace windscreen







Do not squeeze wet windscreen while on boom







